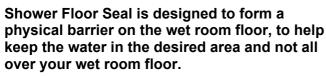


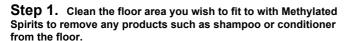
## Installation Instructions

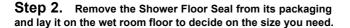
## Tools required.

- · Stanley knife or Scissors
- · Sealant gun ( not included in kit )
- Fugi Silicone profiler ( not included in kit )
- · Kitchen roll.
- Methylated Spirits ( blue / purple liquid )

## Note.....







**Step 3.** Cut the profile to the correct size required - re lay it in position on the wet room floor to check it fits properly.

**Step 4.** Silicone the back of the profile and lay in place on wet room floor. Remove any surplus sealing with the fugi tool.

**Step 5.** Leave to set for a minimum of 5 hours before using the wet room. Your installation is now complete.

